

The total portfolio deposited with DCV during the month of January 2022 is

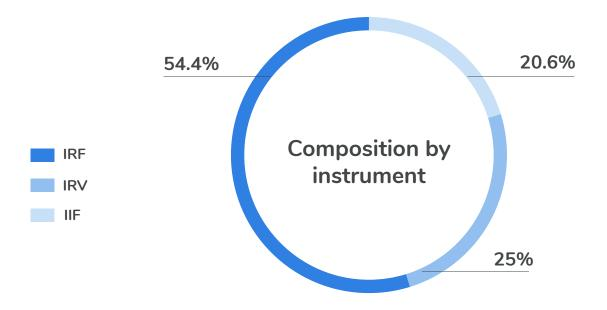
UF 8,750.4 MILLION

This equates to US\$ 337,1 billion

Decreased 1,1% compared to the previous months.

Decreased 1,4%

compared to January 2022



COMPOSITION OF THE NATIONAL CUSTODY

Balance of the National Portfolio UF 8,666.4 millions

This equals US\$ 333.9 billion

Decreased 1%

compared to the previous months.

Decreased 1.2%

compared to January 2022

Composition in the National Portfolio

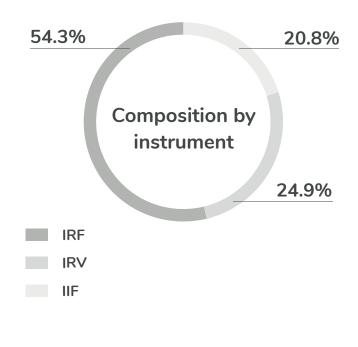
Portfolio				
	General Treasury Bonds	20.9%		
	Bank Bonds	16.5%		
	Shares	13.8%		
	Discountable promissory notes of the BCCH	12.5%		
	Debentures	12.1%		
	Investment Funds Quotas	8.8%		
	Fixed Term Deposits	8.2%		
	Subordinated Bonds	3.3%		
	Mutual Fund Quotas	2.3%		
	Others	0.6%		
	Bonds Convertible into Shares	0.4%		
	Letters of Credit	0.3%		
	Recognition Bonds	0.3%		

UF 8,645.7 millions

in balance accounts.

UF 20.7 millions

in BRAA.



COMPOSITION OF INTERNATIONAL CUSTODY

Balance of the National Portfolio

UF 83.9 millions

This equals US\$ 3,233.6 billion

Decreased 12.6%

compared to the previous months.

Decreased 18.8%

compared to January 2022

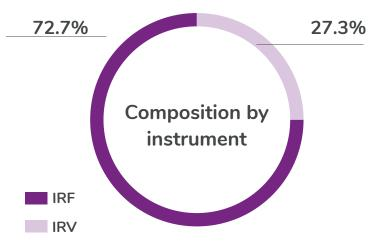
UF 72.1 millions

in international custody

UF 11.8 millions

Balance of custody of securities traded in the BVE.





UF TRANSACTIONS REGISTERED IN THE DCV

Amount of transactions registered during the month of January

UF 4,898.2 millions

This equals US\$ 188.7 billion

Decreased 2.2% compared to the previous months.

Increased 5,3%

compared to January 2022

Greater Volume of transaction in UF per instrument to:

December 202:	1	January 2022	
PDBC	55.3%	PDBC	59.8%
DPF	17.9%	DPF	13.8%
CFM	8.2%	CFM	13.0%
BTU	7.2%	BTU	4.6%
BTP	3.9%	Shares	2.9%
Share	3.7%	BTP	2.4%
Bank Bond	2.3%	Bank Bond	2.0%
Debentures	0.8%	Debentures	0.9%
Others	0.3%	Others	0.2%
CFI	0.2%	CFI	0.2%
Trade Effect	0.2%	Subordinated Bonds	0.2%

NUMBER OF TRANSACTIONS

Registered during the month of January

92,293

Increased 21.8% compared to the previous months.

Increased 14.1%

compared to January 2022

Greater Volume of transactions per instrument to:

December 202	1	January 2022		
Shares	64.3%	Shares	58.7%	
DPF	15.6%	DPF	16.3%	
PDBC	5.8%	PDBC	8.2%	
Bank Bond	3.3%	BTU	3.6%	
BTP	2.9%	Bank Bond	3.5%	
CFI	2.8%	CFI	3.1%	
Debentures	1.7%	CFM	2.0%	
BTU	1.6%	Debentures	2.0%	
CFM	1.4%	ВТР	1.7%	
Others	0.5%	Others	0.7%	
CFME	0.2%	CFME	0.2%	