

The total portfolio deposited with DCV during the month of May 2021 is

# UF 8,984.8 million

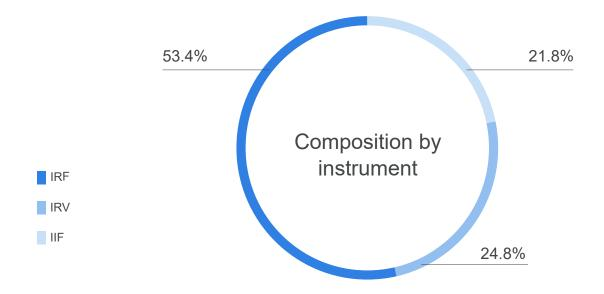
This equates to US \$ 367 billion



Increased 1.6%

compared to the previous months.

Decreased 2.5% compared to May 2020



98.3% electronic instruments and 1.7% printed instruments.

# Composition of National Custody

Balance of the National Portfolio UF 8,879.2 millions

This equals US\$ 362.7 billion

Increased 1.5%

compared to the previous months.

Decreased 2.5%

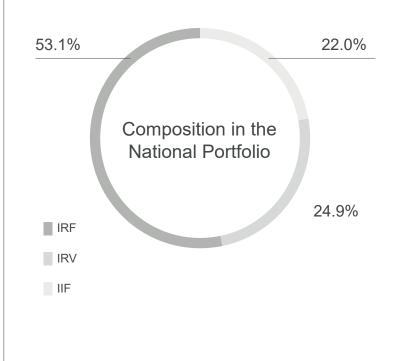
compared to May 2020.

UF 8,854.8 millions in balance accounts.

UF 24.4 millions in BRAA.

#### Composition in the National Portfolio

16.9%
14.2%
12.2%
11.2%
10.6%
8.0%
3.2%
2.6%
0.8%
0.4%
0.4%
0.3%



# Composition of International Custody

Balance of the National Portfolio UF 105.6 millions

This equals US\$ 4,313.7 billion

Decreased 4.5%

compared to the previous month.

Increased 0.5%

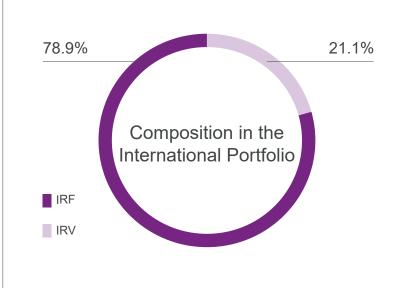
compared to May 2020.

UF 93 millions in international custody

UF 12.6 millions

#### Composition in the International Portfolio

Bank Bonds	78.9%
Exchange Traded Fund	12.0%
Shares	8.2%
Fund Quotas Foreign Mutuals	0.9%



Totally dematerialized.

# UF Transactions registered in the DCV

Amount of transactions registered during the month of March UF 5,946.4 millions

This equals US\$ 242.9 billion

Increased 17.6% compared to the previous month.

Decreased 12.4%

compared to May 2020

### Greater Volume of transaction in UF per instrument to:

#### Instruments December 2019

PDBC	34.9%
CFM	26.0%
DPF	18.8%
ВТР	7.7%
BTU	3.5%
Bank Bond	3.2%
Share	3.1%
Debentures	1.4%
ВСР	0.8%
Others	0.3%
CFI	0.2%

#### Instruments May 2020

PDBC	43.0%
CFM	19.2%
DPF	13.5%
BTU	8.6%
Bank Bond	7.4%
Shares	3.4%
BTP	3.3%
Debentures	1.2%
CFI	0.2%
Trade Effect	0.1%
Others	0.1%

# Number of Transactions

Registered during the month of May

**122,**550

## Increased 8.6%

compared to the previous month.

## Increased 4.1%

compared to May 2020

### Greater Volume of transactions per instrument to:

#### Instruments December 2019

Sares	61.4%
DPF	18.4%
PDBC	4.2%
Bank Bond	3.2%
ВТР	2.8%
CFI	2.6%
Debentures	2.5%
BTU	2.1%
CFM	1.9%
Otros	0.7%
CFME	0.2%

#### Instruments May 2020

Shares	67.0%
DPF	14.0%
PDBC	3.9%
BTU	3.2%
Bank Bond	2.9%
CFI	2.4%
ВТР	2.1%
Debentures	1.8%
CFM	1.8%
Others	0.6%
CFME	0.3%