

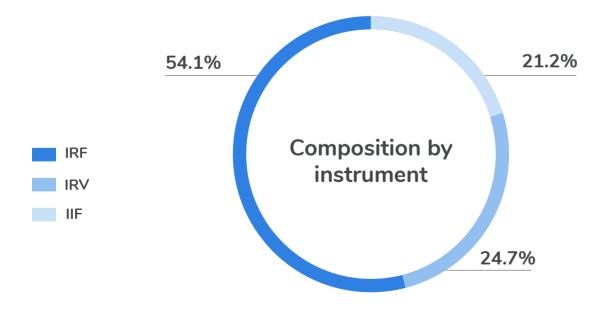
The total portfolio deposited with DCV during the month of December 2021 is

UF 8,852.1 MILLION

This equates to US\$ 322.7 billion

Decreased 0,8% compared to the previous months.

Increased 1,1% compared to December 2020



98.8% electronic instruments and 1.2% printed instruments.

COMPOSITION OF THE NATIONAL CUSTODY

Balance of the National Portfolio UF 8,756.0 millions

This equals US\$ 319.2 billion

Decreased 0.9%

compared to the previous months.

Increased 1.1%

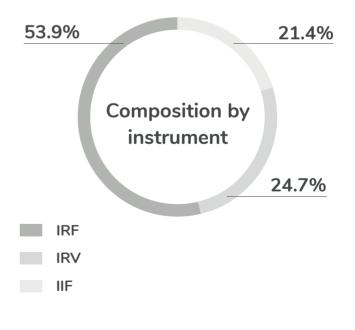
compared to December 2020

UF 8.,735.0 millions in balance accounts.

UF 21 millions in BRAA.

Composition in the National Portfolio

Portfolio				
General Treasury Bonds	20.8%			
Bank Bonds	16.3%			
Shares	13.2%			
Discountable promissory notes of the BCCH	12.8%			
Debentures	12.0%			
Investment Funds Quotas	9.1%			
Fixed Term Deposits	8.5%			
Subordinated Bonds	3.3%			
Mutual Fund Quotas	2.3%			
Others	0.8%			
Bonds Convertible into Shares	0.3%			
Letters of Credit	0.3%			
Recognition Bonds	0.3%			



COMPOSITION OF INTERNATIONAL CUSTODY

Balance of the National Portfolio

UF 96.1 millions

This equals US\$ 3,501.4 billion

Increased 2.8%

compared to the previous months.

Decreased 2.6%

compared to December 2020

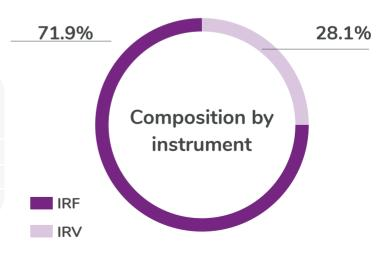
UF 82.1 millions

in international custody

UF 14 millions

Balance of custody of securities traded in the BVE.





UF TRANSACTIONS REGISTERED IN THE DCV

Amount of transactions registered during the month of December

UF 5,008.7 millions

This equals US\$ 182.6 billion

Increased 12.2% compared to the previous months.

Decreased 4,6% compared to December 2020

Greater Volume of transaction in UF per instrument to:

December 2020		December 2021	
PDBC	34.9%	PDBC	55.3%
CFM	26.0%	DPF	17.9%
DPF	18.8%	CFM	8.2%
ВТР	7.7%	BTU	7.2%
BTU	3.5%	ВТР	3.9%
Bank Bond	3.2%	Share	3.7%
Share	3.1%	Bank Bond	2.3%
Debentures	1.4%	Debentures	0.8%
ВСР	0.8%	Others	0.3%
Others	0.3%	CFI	0.2%
CFI	0.2%	Efecto Comercio	0.2%

NUMBER OF TRANSACTIONS

Registered during the month of December

118,050

Increased 8.5% compared to the previous months.

Increased 3.2% compared to December 2020

Greater Volume of transactions per instrument to:

December 2020		December 2021		
Shares	61.4%	Share	64.2%	
DPF	18.4%	DPF	15.6%	
PDBC	4.2%	PDBC	5.8%	
Bank Bond	3.2%	Bank Bond	3.3%	
ВТР	2.8%	BTU	2.9%	
CFI	2.6%	CFI	2.8%	
Debentures	2.5%	Debentures	1.7%	
BTU	2.1%	CFM	1.6%	
CFM	1.9%	BTP	1.4%	
Otros	0.7%	Others	0.5%	
CFME	0.2%	CFME	0.2%	