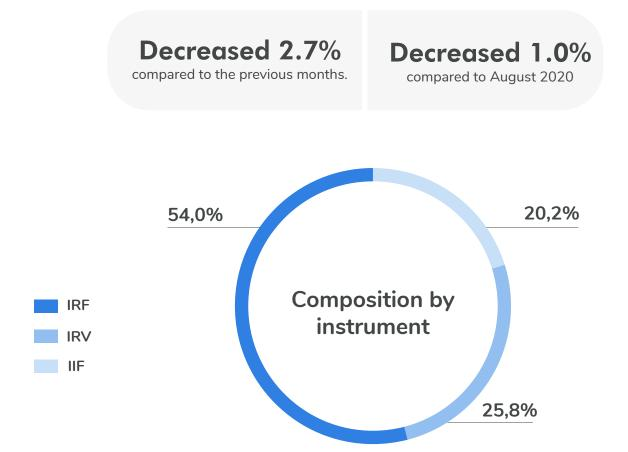
DCV:

MOVR August 2021



This equates to US\$ 341.2 billion



98.5% electronic instruments and 1.5% printed instruments.

COMPOSITION OF THE NATIONAL CUSTODY

Balance of the National Portfolio UF 8,789.7 millions

This equals US\$ 337.3 billion

Decreased 2.7%

compared to the previous months.

Decreased 0.9%

compared to August 2020

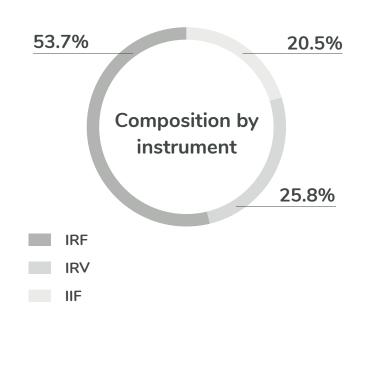
Composition in the National Portfolio

General Treasury Bonds	20.3%
Bank Bonds	16.4%
Shares	14.8%
Debentures	12.2%
Discountable promissory notes of the BCCH	11.1%
Fixed Term Deposits	9.3%
Investment Funds Quotas	8.8%
Subordinated Bonds	3.3%
Mutual Fund Fees	2.1%
Others	0.7%
Bonds Convertible into Shares	0.4%
Letters of Credit	0.3%
Recognition Bonds	0.3%

UF 8,766.8 millions

in balance accounts.

UF 22.9 millions in BRAA.



96.9% electronic instruments and 1.4% printed instruments.

COMPOSITION OF INTERNATIONAL CUSTODY

Balance of the National Portfolio UF 101.3 millions

This equals US\$ 3,887.7 billion

Decreased 2.9%

compared to the previous months.

Decreased 4.5% compared to Ausgus 2020

UF 90,3 millions

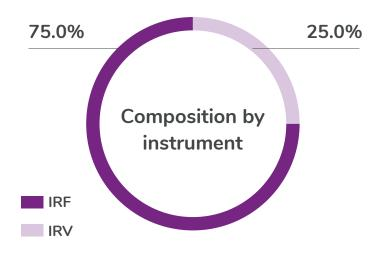
in international custody

UF 14 millions

Balance of custody of securities traded in the BVE.

Composition in the International Portfolio

Bank Bonds	75.0%
Exchange Traded Fund	13.7%
Shares	10.1%
Fund Quotas Foreign Mutuals	1.2%



Totally dematerialized.

UF TRANSACTIONS REGISTERED IN THE DCV

Amount of transactions registered during the month of August **UF 4,400.3 millions**

This equals US\$ 168.9 billion

Decreased 7.4%

compared to the previous months.



compared to Augus 2020

Greater Volume of transaction in UF per instrument to:

December 2020

August 2021

PDBC	34.9%	PDBC	49.9%
CFM	26.0%	DPF	16.7%
DPF	18.8%	CFM	9.7%
BTP	7.7%	BTU	92%
BTU	3.5%	Bank Bond	5.0%
Bank Bond	3.2%	BTP	3.8%
Share	3.1%	Share	3.4%
Debentures	1.4%	Debentures	1.8%
BCP	0.8%	Subordinated Bonds	0.2%
Others	0.3%	CFI	0.2%
CFI	0.2%	Others	0.1%

NUMBER OF TRANSACTIONS

Registered during the month of August

93,879

Increased 3.2%

compared to the previous months.

Decreased 15,1%

compared to August 2020

Greater Volume of transactions per instrument to:

December 2020

August 2021

Shares	61.4%	Shares	58.4%
DPF	18.4%	DPF	16.5%
PDBC	4.2%	PDBC	6.2%
Bank Bond	3.2%	BTU	3.8%
BTP	2.8%	Bank Bond	3.7%
CFI	2.6%	CFI	3.1%
Debentures	2.5%	Debentures	3.0%
BTU	2.1%	BTP	2.9%
CFM	1.9%	CFM	1.6%
Otros	0.7%	Others	0.5%
CFME	0.2%	CFME	0,3%