**Operational Volume Report MARCH 2020** 



Did you know that the total balance of the portfolio deposited with DCV amounts to

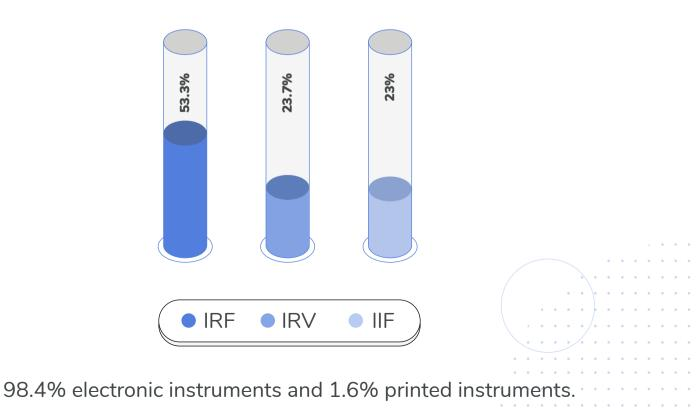
#### **UF 8,706.4 MILLION?**

This equals: USD 294.2 BILLION





#### **Composition by instrument**



# Composition of National Custody

Balance of the National Portfolio UF 8,612.9 MILLIONS This equals USD 291 Billion

Nat Cust



**Decreased 5%** compared to the previous month.



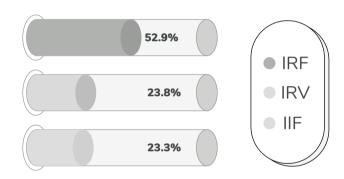
Decreased **6.8%** compared to March 2019.

# UF 8,580.4 MILLION

in balance accounts.

#### UF 32.5MILLION in BRAA.

#### Composition by instrument



#### **Composition in the National Portfolio**

, D
, D
, D
, D
, D



Subordinary Bonds	3.0%
Mutual Fund Quotas	2.9%
Discountable Promissory Notes	2.0%
of the CBCH CBCH Bonds	1.7%
Others	0.9%
Letters of Credit	0.5%
Recognition Bonds	0.4%
-	

## Composition of International Custody

Balance of the National Portfolio UF 93.5 MILLIONS This equals
USD 3,159 MILLIONS

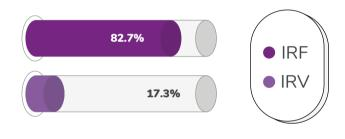
Int Cust



Decreased **20.5%** compared to March 2019.

UF 85.7 MILLIONS in international custody UF 7.8 MILLONES In BVE

#### **Composition by instrument**



100% Electronic instruments

#### **Composition in the International Portfolio**

Bank Bonds	82.7%	Shares	6.1%
Exchange Traded Fund	8,4%	Fund Quotas Foreign Mutuals	2.8%
	-		

### **UF Transactions** registered in the DCV

Transaction Amount UF 6,448.9 MILLIONS This equals USD 217.9 BILLION





#### Number of Transactions per month 168,701

#### Greater Volume of transaction in UF per instrument to:

#### December 2019

DPF	30%
CFM	22%
BTP	12%
PDBC	11%
BTU	9%
Bank Bond	5 %
Shares	3 %
BCU	3 %
Debentures	2 %
ВСР	2%
Others	1%

#### March 2020

•	DPF	30%
•	CFM	19%
	PDBC	16%
	BTU	9%
	BTP	9%
	Bank Bond	7%
	Shares	3%
	BCU	3%
	ВСР	2%
	Debentures	2%
	Others	0%

#### Greater Volume of transactions per instrument to:

#### December 2019

#### March 2020

Shares	41%
DPF	36%
Bank Bond	6%
Debentures	4%
BTP	3%
BTU	2%
PDBC	2%
CFM	2%
CFI	2%
BCU	1%
Others	1%

•
-
•-
•
•
-

Shares	49%
DPF	31%
Bank Bond	5%
BTU	3%
PDBC	3%
BTP	3%
Debentures	2%
CFM	2%
CFI	1%
Others	1%
BCU	0%