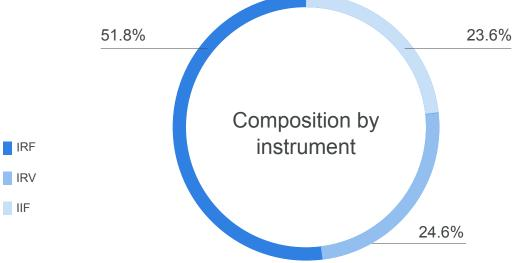


In the month of July, the total balance of the portfolio deposited in DCV is UF 9,086.3 million

This equates to US \$ 345.3 billion







98,5% electronic instruments and 1.5% printed instruments.

Composition of National Custody

Balance of the National Portfolio UF 8,981.1 millions

This equals US\$ 341,3 billion

Increased 0.1%

compared to the previous months.

Decreased 3.2%

compared to July 2019.

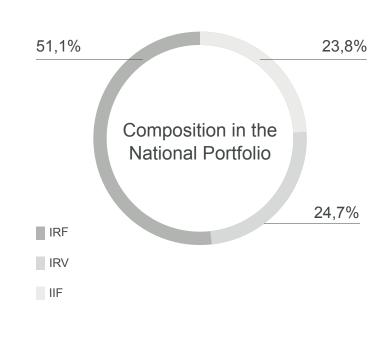
Composition in the National Portfolio

General Treasury Bonds	18.2%
Bank Bonds	16.2%
Fixed Term Deposits	15.5%
Shares	14%
Debentures	11.9%
Discountable promissory notes of the BCCH	8.2%
Investment Funds Quotas	7.3%
Mutual Fund Quotas	3.4%
Subordinated Bonds	3.2%
Others	0.8%
BCCH bonds	0.5%
Letters of Credit	0.4%
Recognition Bonds	0.4%

UF 8,950.9 millions

in balance accounts.

UF 30.2 millions



98,5% electronic instruments and 1.5% printed instruments.

Composition of International Custody

Balance of the National Portfolio UF 105.2 millions

This equals US\$ 3,998.2 billion

Increased 3.4%

compared to the previous month.

Increased 7.1%

compared to July 2019.

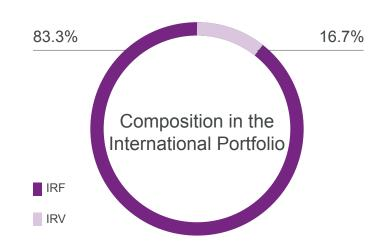
UF 96.3 millions

in international custody

UF 8.9 millions

Composition in the International Portfolio

Bank Bonds	83.3%
Exchange Traded Fund	8.5%
Shares	6.1%
Fund Quotas Foreign Mutuals	2.1%



Totally dematerialized.

UF Transactions registered in the DCV

Transaction Amount UF 6,962.8 millions

This equals US\$ 264.6 billion

Decreased 4%

compared to the previous month.



compared to July 2019.

Greater Volume of transaction in UF per instrument to:

Instrumentos diciembre 2019

DPF	30.2%
CFM	21.8%
BTP	12.6%
PDBC	11.2%
BTU	8.6%
Bank Bond	5.1%
Shares	2.6%
BCU	2.6%
Debentures	2.5%
BCP	2.0%
Others	0.8%

Instrumentos July 2019

PDBC	32.9%
CFM	32.1%
DPF	14.9%
BTP	7.3%
BTU	5.9%
Bank Bond	2.4%
Shares	2.0%
Debentures	1.6%
Others	0.5%
BCU	0.2%
BCP	0.2%

Number of Transactions

Registered during the month of July

122,598

Decreased 6.9%

compared to the previous month.

Decreased 9.2%

compared to July 2019.

Greater Volume of transactions per instrument to:

Instrumentos diciembre 2019

Shares	40.8%
DPF	36.3%
Bank Bond	5.7%
Debentures	4.1%
BTP	3.3%
BTU	2.1%
PDBC	2.1%
CFM	2.1%
CFI	2.0%
Others	1.1%
BCU	0.4%

Instrumentos July 2019

Shares	54.8%
DPF	21.5%
PDBC	5.0%
BTP	4.1%
BTU	3.3%
Bank Bond	3.1%
CFM	2.6%
Debentures	2.2%
CFI	2.2%
Others	0.9%
CFME	0.3%