

In the month of December, the total balance of the portfolio deposited in DCV is

# **UF 8,757.3 million**

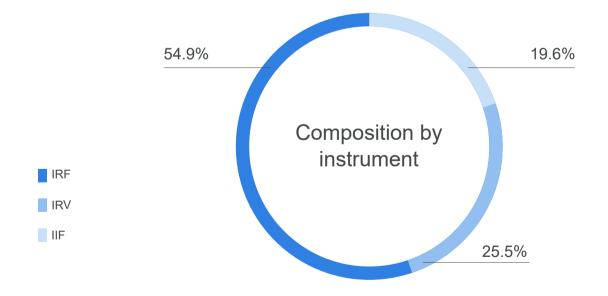
This equates to US \$ 357,9 billion



# Decreased 1.7%

compared to the previous months.

Decreased 4,2% compared to December 2019.



98.4% electronic instruments and 1.6% printed instruments.

# Composition of National Custody

Balance of the National Portfolio UF 8,658.7 millions

This equals US\$ 353.9 billion

Decreased 1,7%

compared to the previous months.

Decreased 4,1%

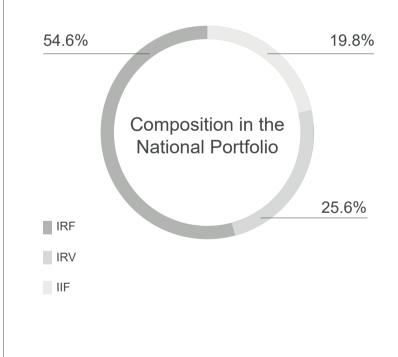
compared to December 2019.

UF 8,631.8 millions in balance accounts.

UF 26,9 millions in BRAA.

#### Composition in the National Portfolio

General Treasury Bonds	19.9%
Bank Bonds	17.4%
Shares	14.7%
Fixed Term Deposits	12.8%
Debentures	12.3%
Investment Funds Quotas	8.1%
Discountable promissory notes of the BCCH	6.8%
Subordinated Bonds	3.3%
Mutual Fund Quotas	2.8%
Others	0.7%
BCCH bonds	0.4%
Letters of Credit	0.4%
Bonds Convertible into Shares	0.4%



# Composition of International Custody

Balance of the National Portfolio UF 98.6 millions

This equals US\$ 4.031,8 billion

Increased 4.6%

compared to the previous month.

Decreased 6.6%

compared to December 2019.

UF 89 millions

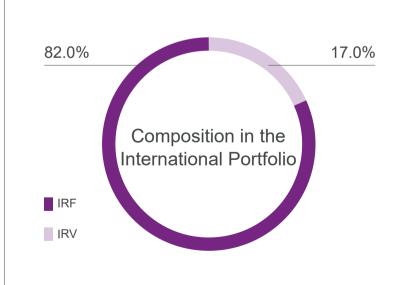
in international custody

UF 9.6 millions

In BVE

#### Composition in the International Portfolio

Bank Bonds	82,0%
Exchange Traded Fund	9,8%
Shares	7,3%
Fund Quotas Foreign Mutuals	0,9%



Totally dematerialized.

# UF Transactions registered in the DCV

Transaction Amount UF 5,252.4 millions

This equals US\$ 214.7 billion

Decreased 4.5% compared to the previous month.

Decreased 16.7% compared to December 2019.

### Greater Volume of transaction in UF per instrument to:

#### Instruments December 2019

DPF	30.2%
CFM	21.8%
ВТР	12.6%
PDBC	11.2%
BTU	8.6%
Bank Bond	5.1%
Shares	2.6%
BCU	2.6%
Debentures	2.5%
ВСР	2.0%
Others	0.8%

#### Instruments December 2020

PDBC	34.9%
CFM	26.0%
DPF	18.8%
ВТР	7.7%
BTU	3.5%
Bank Bond	3.2%
Shares	3.1%
Debentures	1.4%
BCP	0.8%
Others	0.4%
CFI	0.2%

# Number of Transactions

Registered during the month of July

104,056

## Decreased 2.9%

compared to the previous month.

## Decreased 25.7%

compared to October 2019.

### Greater Volume of transactions per instrument to:

#### Instruments December 2019

Shares	40.8%
DPF	36.3%
Bank Bond	5.7%
Debentures	4.1%
ВТР	3.3%
BTU	2.1%
PDBC	2.1%
CFM	2.1%
CFI	2.0%
Others	1.1%
BCU	0.4%

#### Instruments December 2020

Shares	61.4%
DPF	18.4%
PDBC	4.2%
Bank Bond	3.2%
ВТР	2.8%
CFI	2.6%
Debentures	2.5%
BTU	2.1%
CFM	1.9%
Others	0.7%
CFME	0.2%