

Did you know that the total balance of the Portfolio deposited with DCV amounts to:

UF 9,386.6 MILLION

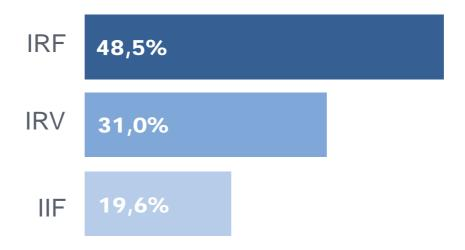
This equals USD 374.8 BILLION

Decreased 0.5% compared to the previous month.

6

compared to July 2018

Composition by instrument



98.3% electronic instruments and 1.7% printed instruments.

Composition of NATIONAL CUSTODY Balance of the National Portfolio

UF 9,273.4 MILLIONS

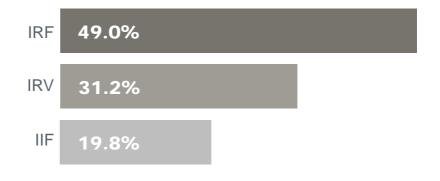
This equals USD 370.7 BILLION

Decreased 0.6% compared to the previous month. Increase 1.9% compared to July 2018

Composition by instrument

UF 9,235.7 MILLION in balance accounts.

UF 37.7 MILLION in BRAA.



Composition in National Portfolio

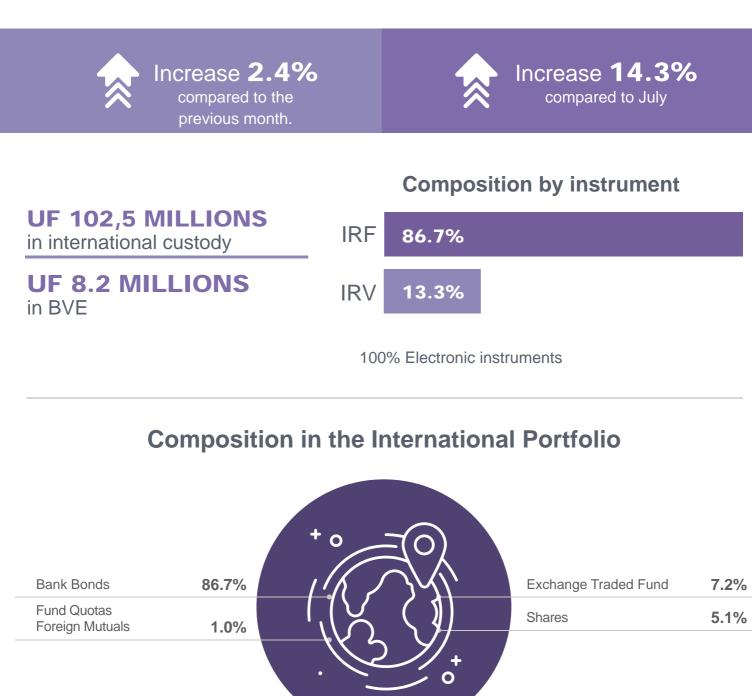
Shares	18.3%	General Treasury Bonds	16.6%
Time Deposits	16.0%	Investment Fund Quotas	10.8%
Bank Bonds	15.5%	Debentures	10.3%
Others	0.8%	Mutual Fund Quotas	2.1%
Recognition Bonds	0.5%	CBCH Bonds	2.6%
Letters of Credit	0.5%	Subordinated Bonds	2.5%
		Discountable Promissory Notes	3.5%
		of the CBCH	

Composition of INTERNATIONAL CUSTODY

Balance of the International Portfolio

UF 113.2 MILLIONS

This equals USD 4,521 MILLIONS



UF TRANSACTIONS

registered in the DCV

Monto de Transacciones

UF 6,419.8 MILLIONS

This equals USD 256.4 BILLION

Increase **18.3%** compared to the previous month.



Number of Transactions per month 135,001





More UF transactions

Instruments December 2018

Instruments July 2018

DPF	34%	DPF	29%
CFM	17%	CFM	24%
BTU	14%	PDBC	17%
PDBC	13% + 0	втр	10%
BTP	10%	вти	7%
Bank Bond	3%	Bank Bond	5%
Shares	3%	Shares	2%
BCU	2%	Debentures	2%
Debentures	2%	BCP	2%
BCP	1%	BCU	2%
Others	1%	Others	0%

Greater Volume of TX transactions

Instruments December 2018

Instruments July 2018

DPF	43%		DPF	40%
Shares	37%		Shares	35%
Bank Bond	3%		Bank Bond	5%
PDBC	3%	+ 0	PDBC	4%
BTU	3%		BTP	4%
BTP	3%		BTU	3%
Debentures	2%		CFM	2%
CFM	2%	\Box \Box \Box \Box \Box	Debentures	2%
CFI	1%	+	CFI	2%
BR	1%		OPSA	1%
Others	2%		Others	2%