

MONTHLY REPORT

JUNE 2017

OPERATIONALVOLUMES



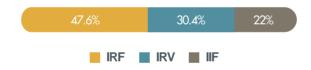


DID YOU KNOW THAT THE TOTAL BALANCE OF THE PORTFOLIO ON DEPOSIT WITH DCV AMOUNTS TO

UF 8,482 MILLION?

*THIS CORRESPONDS TO
US\$ 341 BILLION
INCREASING BY
11% COMPARED TO JUNE 2016

Composition by Instrument



97.5% dematerialized instruments and 2.5% in physical form.

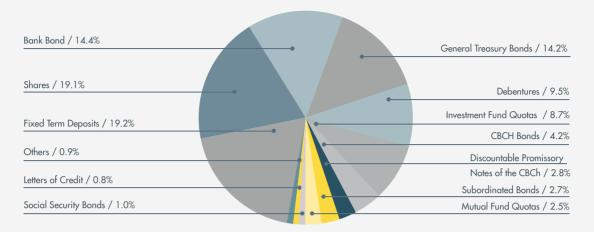


Balance of national portfolio

Composition by instrument



COMPOSITION IN NATIONAL PORTFOLIO

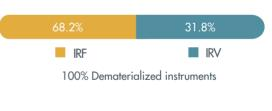




Balance of national portfolio



Composition by instrument



COMPOSITION INTERNATIONAL PORTFOLIO





Volume of transactions

Number of transactions

+6.1%
Compared to previous month

4,858.8 Millones. US \$195.4 Mil Millones.

ed by 28,1% compared to

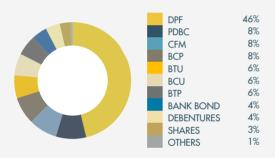
138.546transactions each month

Increased by 1.4% compared to June 2016.

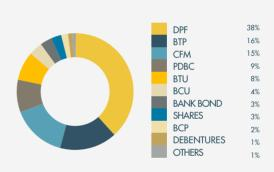
8.7%
Compared to previous month.

HIGHER VOLUME OF TRANSACTIONS





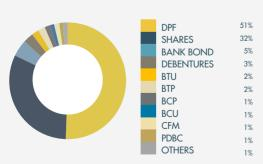
UF Transaction Instruments June 2017



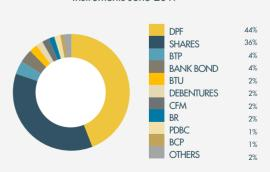
HIGHER

NUMBER OF TRANSACTIONS

TX Amount-Instruments December 2016



TX Amount Instruments June 2017



Q ADRESS

find us at

CONTACT US