

MONTHLY REPORT

JULY 2017

OPERATIONALVOLUMES





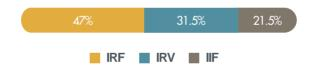
DID YOU KNOW THAT THE TOTAL BALANCE OF THE PORTFOLIO ON DEPOSIT WITH DCV AMOUNTS TO

UF 8,622 MILLION?

*THIS CORRESPONDS TO US\$ 352 BILLION INCREASING BY

12.2% COMPARED TO JULY 2016

Composition by Instrument



97.6% dematerialized instruments and 2.4% in physical form.

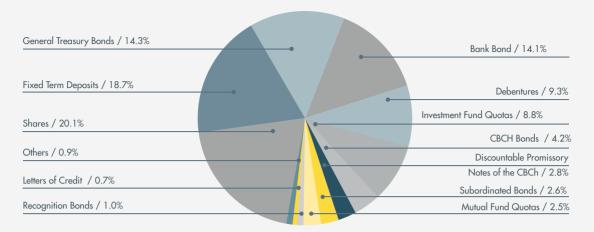


Balance of national portfolio

Composition by instrument



COMPOSITION IN NATIONAL PORTFOLIO

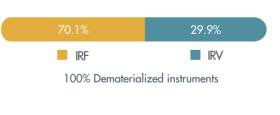




Balance of national portfolio



Composition by instrument



COMPOSITION INTERNATIONAL PORTFOLIO





Volume of transactions

Number of transactions

+ 8.6%
Compared to previous month

5,275.5 Millones. US \$215.3 Mil Millones.

creased by 30.3% compared to

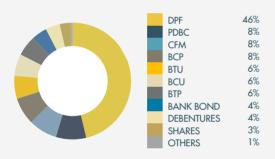
157,817 transactions each month

Increased by 5.9% compared to July 2016.

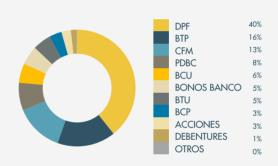
L13.9%
Compared to previous month.

HIGHER VOLUME OF TRANSACTIONS



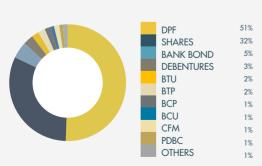


UF Transaction Instruments July 2017

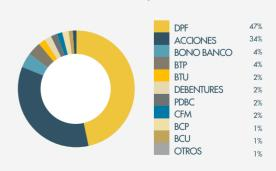


HIGHER NUMBER OF TRANSACTIONS

TX Amount-Instruments December 2016



TX Amount -Instruments July 2017



Q ADRESS

find us at

CONTACT US