

REPORT



MONTHLY REPORT ON OPERATIONAL VOLUMES



TOTAL PORTFOLIO DEPOSITED WITH DCV DECLINED 0.3%

Total balance of the portfolio deposited with DCV

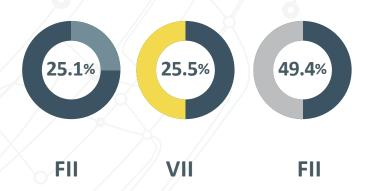
UF 6,889 Million = USD 248 Billion.
A 0.3% increase with respect to
January 2015.

↓ 0.3%

With respect to the previous month

99.4% national custody.
0.6% international custody.

Composition by instrument



96.4% dematerialized instruments and 3.6% in physical form.



COMPOSITION OF THE NATIONAL CUSTODY

National portfolio balance

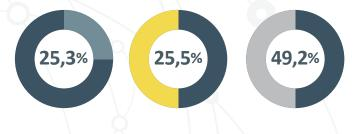
Composition by instrument

UF 6,850 Million = USD 247 Billion.
A 0.2% increase with respect to
January 2015.

♣0.3%

With respect to the previous month.

UF 6,766 Million position accounts
UF 84 Million BRAA



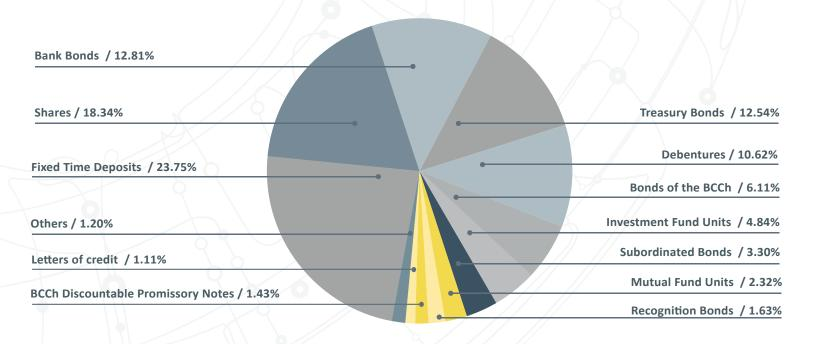
IRV

96.4% dematerialized instruments and 3.6 % in physical form.

IRF

Composition of the national portfolio.

IIF





COMPOSITION OF THE INTERNATIONAL CUSTODY

International Portfolio Balance

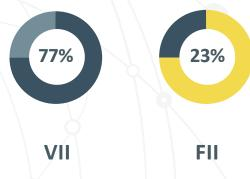
UF 38.6 Million = USD 1.389 Billion.
A 33.8% increase with respect to
January 2015

17%

With respect to the previous month

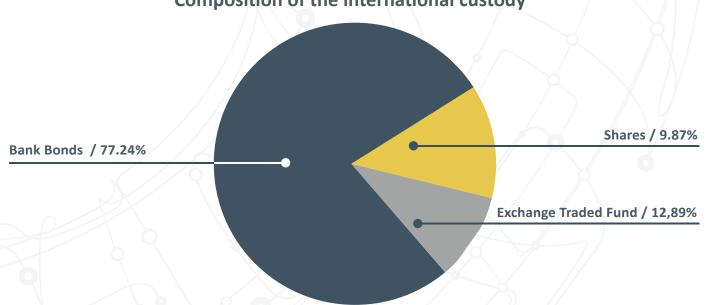
UF 33.6 Million international custody
UF 5 Million Foreign Securities Exchange (BVE).

Composition by instrument



100% Dematerialized instruments

Composition of the international custody



Value of transactions

Number of transactions

UF 3,414 Million = US\$122,9 Billion.
A 4.6% decrease with respect to January 2015

133,691 monthly trades. A 5.6% decrease with respect to 2015

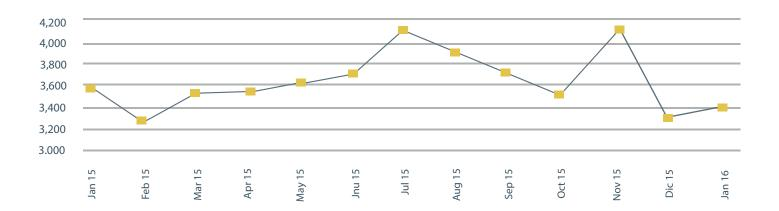
1 3.7%

With respect to the previous month.

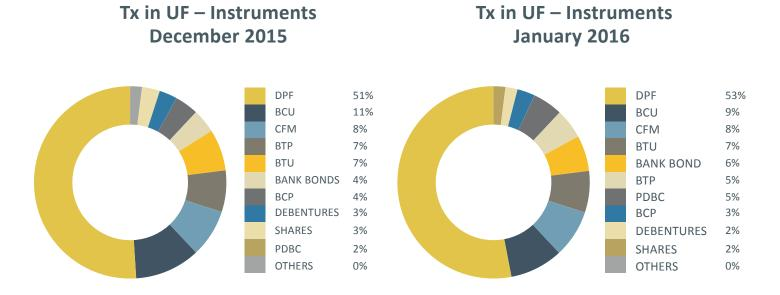
1 8.9%

With respect to the previous month.

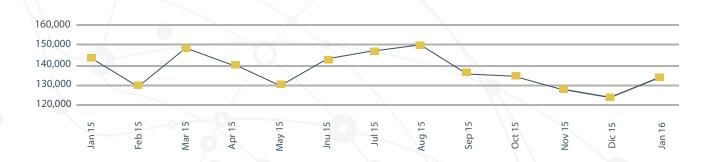
Progression of UF traded amounts



Higher volume of trades



Progression in the number of transactions



Higher volume of transactions

