

### **REPORT**



### **MONTHLY REPORT ON OPERATIONAL VOLUMES 2016**



Total portfolio deposited with dcv increase 2.2%

# Total balance of the portfolio deposited in DCV

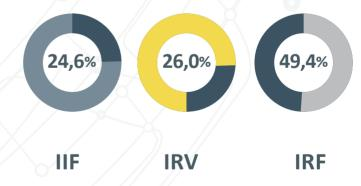
UF 7,42 Million = USD 248 Billion. 0.7% increase with respect to February 2015.

**1** 2.2%

With respect to the previous month.

99.4% national custody.0.6% international custody.

## **Composition by instrument**



96.4% dematerialized instruments and 3.6% in physical form.



### Composition of the national custody

### National portfolio balance

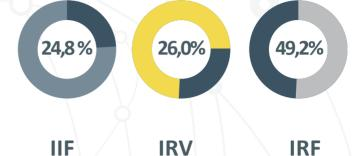
### **Composition of instrument**

UF 7,001 Million = USD 261 Billion.
A 0.6% increase with respect
to February 2015.

**1**2.2%

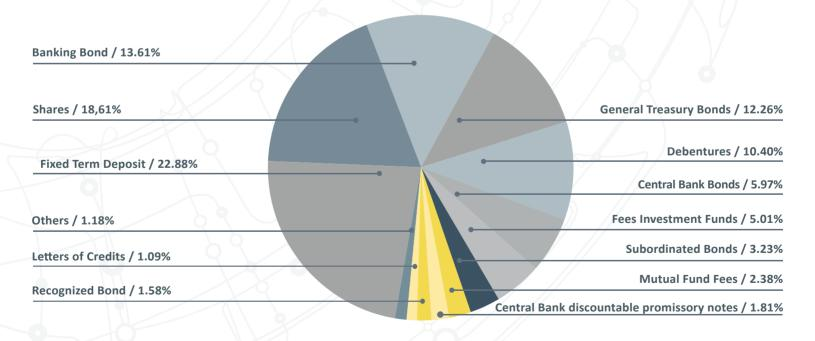
With respect to the previous month.

UF 6,918 million in accounts position.
UF 83 million in BRAA.



96.4% dematerialized instruments and 3.6% in physical form.

### National portfolio composition





### Composition of the international custody

### **International Portfolio Balance**

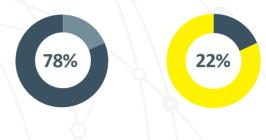
### **Composition by instrument**

UF 40,9 Million = USD 1,526 Billion.
A 34% increase with respect to
February 2015

**1**6%

With respect to the previous month.

UF 36 Million international custody
UF 4.9 Million Foreign Securities Exchange (BVE).

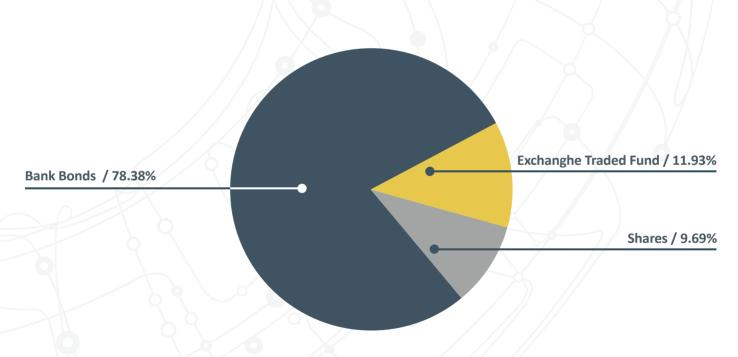


IRF

**IRV** 

100% Dematerialized instruments

### Composition of the international custody





#### **UF trades registered in DCV**

#### Value of transactions

#### **Number of transactions**

UF 3,392.1 Million = US\$126,6 Billion.
A 4.1% increase with respect to February 2015

130.293 monthly trades. A 0.6% decrease with respect to February 2015



With respect to the previous month.

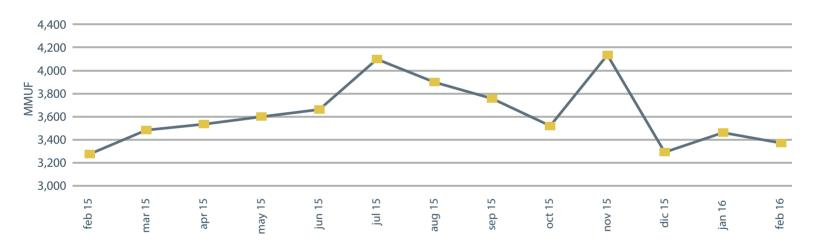
**UF transactions -**



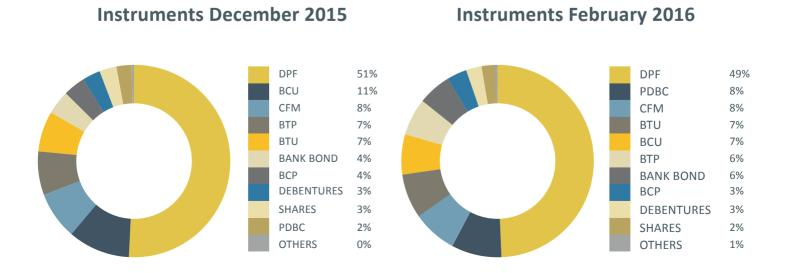
With respect to the previous month.

**UF transactions -**

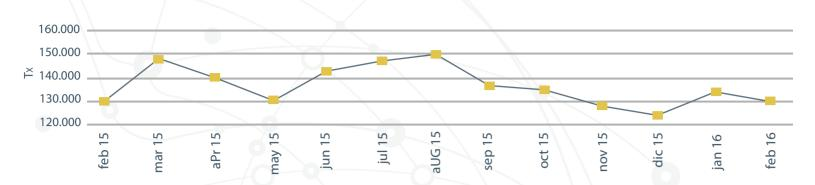
### Progression of the UF trade amounts



### **Higher volume of trades**



### Progression in the number of transactions



### **Higher volume of transactions**

#### Number of Tx -Number of Tx -**Instruments February 2015 Instruments December 2015** DPF 50% 55% **SHARES** 35% **SHARES** 29% **BANK BOND** 4% **BANK BOND** 4% DEBENTURES 2% BTU 2% BCU 2% BTP 2% PDBC BTU 1% CFM 2% ВТР 1% **DEBENTURES** 1% ВСР 1% BCU 1% ВСР BR 1% 1% **OTHERS** 1% **OTHERS** 1%







